



Approval body for construction products and types of construction

Bautechnisches Prüfamt

An institution established by the Federal and Laender Governments



European Technical Assessment

ETA-13/0136 of 1 September 2020

English translation prepared by DIBt - Original version in German language

General Part

Technical Assessment Body issuing the European Technical Assessment:

Trade name of the construction product

Product family to which the construction product belongs

Manufacturer

Manufacturing plant

This European Technical Assessment contains

This European Technical Assessment is issued in accordance with Regulation (EU) No 305/2011, on the basis of

This version replaces

Deutsches Institut für Bautechnik

JORDAHL punching reinforcement JDA

Double headed studs as punching reinforcement for flat slabs and footings

JORDAHL GmbH Nobelstraße 51 12057 Berlin DEUTSCHLAND

JORDAHL Herstellwerke

20 pages including 3 annexes which form an integral part of this assessment

EAD 160003-00-0301, Edition 05/2018

ETA-13/0136 issued on 20 March 2018

Deutsches Institut für Bautechnik Kolonnenstraße 30 B | 10829 Berlin | GERMANY | Phone: +49 30 78730-0 | Fax: +49 30 78730-320 | Email: dibt@dibt.de | www.dibt.de



European Technical Assessment ETA-13/0136 English translation prepared by DIBt

Page 2 of 20 | 1 September 2020

The European Technical Assessment is issued by the Technical Assessment Body in its official language. Translations of this European Technical Assessment in other languages shall fully correspond to the original issued document and shall be identified as such.

Communication of this European Technical Assessment, including transmission by electronic means, shall be in full. However, partial reproduction may only be made with the written consent of the issuing Technical Assessment Body. Any partial reproduction shall be identified as such.

This European Technical Assessment may be withdrawn by the issuing Technical Assessment Body, in particular pursuant to information by the Commission in accordance with Article 25(3) of Regulation (EU) No 305/2011.



Page 3 of 20 | 1 September 2020

European Technical Assessment ETA-13/0136 English translation prepared by DIBt

Specific Part

1 Technical description of the product

The JDA double headed studs are made of weldable structural steel or ribbed reinforcement bars with nominal characteristic yield strength of 500 MPa. The mechanical properties of the steel comply with the requirement according to EN 1992-1-1:2004 + AC:2010, Annex C.

They have a head at both ends with a diameter of three times the shaft diameter.

The diameters of the shafts are 10, 12, 14, 16, 18 and 20 mm for studs with smooth shafts and

10, 12, 14, 16, 20 and 25 mm for studs with ribbed bars.

The studs are assembled to form reinforcement elements comprising at least two studs (see Annex A1). The studs are tack welded or clamped at one end to a non-structural steel rail or steel bars (reinforcing bars or round bars) for securing the position of the double headed studs when pouring the concrete. For use in semi-prefabricated slabs only, steel rails in connection with special plastic locks are used to secure the placement during casting. All studs of one of those reinforcement element shall have the same diameter.

The bars used to secure the stud's position during casting (assembling bars or -rails) are made of weldable reinforcing steel or structural steel (smooth steel bars) with $d_s = 6$ mm to $d_s = 10$ mm and the rails are made of structural steel with a thickness of minimum t = 3 mm. The material for the structural steel (bars or rails) shall be No. 1.0037 or 1.0045 according to EN 10025-2:2019 or non-corrosive steel No. 1.4401, 1.4404, 1.4439, 1.4571 according to EN 10088-5:2009 or DD11 No. 1.0332 according To EN 10111:2008. The material of the plastic locks for use in semi-prefabricated slabs is specified within the technical documentation deposited with Deutsches Institut für Bautechnik.

The detailed product description is given in Annex A.

Specification of the intended use in accordance with the applicable European Assessment Document

The performances given in Section 3 are only valid if the Product is used in compliance with the specifications and conditions given in Annex B.

The verifications and assessment methods on which this European Technical Assessment is based lead to the assumption of a working life of the Product of at least 50 years. The indications given on the working life cannot be interpreted as a guarantee given by the producer, but are to be regarded only as a means for choosing the right products in relation to the expected economically reasonable working life of the works.

3 Performance of the product and references to the methods used for its assessment

3.1 Mechanical resistance and stability (BWR 1)

#	Performance
Increasing factor for punching shear resistance	k _{pu,sl} = 1,96 k _{pu,fo} = 1,50
characteristic fatigue strength for N = $2 \cdot 10^6$ load cycles	$\Delta \sigma_{\text{Rsk,n=2.10}^6}$ = 70 MPa

2



European Technical Assessment ETA-13/0136 English translation prepared by DIBt

Page 4 of 20 | 1 September 2020

3.2 Safety in case of fire (BWR 2)

Essential characteristic	Performance
Reaction to fire	class A1

4 Assessment and verification of constancy of performance (AVCP) system applied, with reference to its legal base

In accordance with EAD No. 160003-00-0301 the applicable European legal act is: [97/597/EC(EU)].

The system(s) to be applied is (are): [1+]

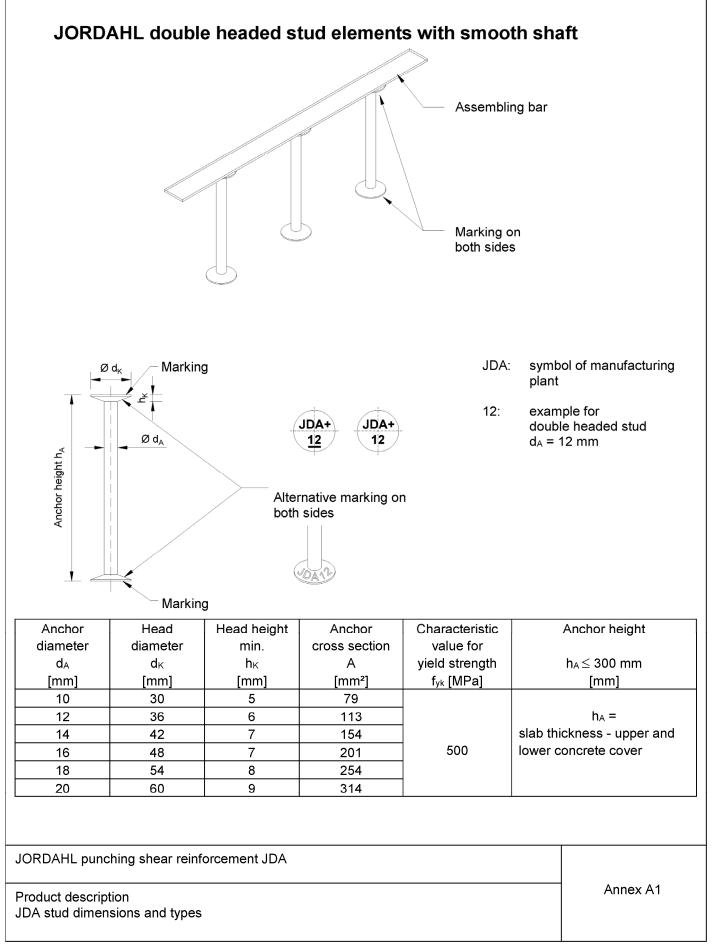
5 Technical details necessary for the implementation of the AVCP system, as provided for in the applicable EAD

Technical details necessary for the implementation of the AVCP system are laid down in the control plan deposited with Deutsches Institut für Bautechnik.

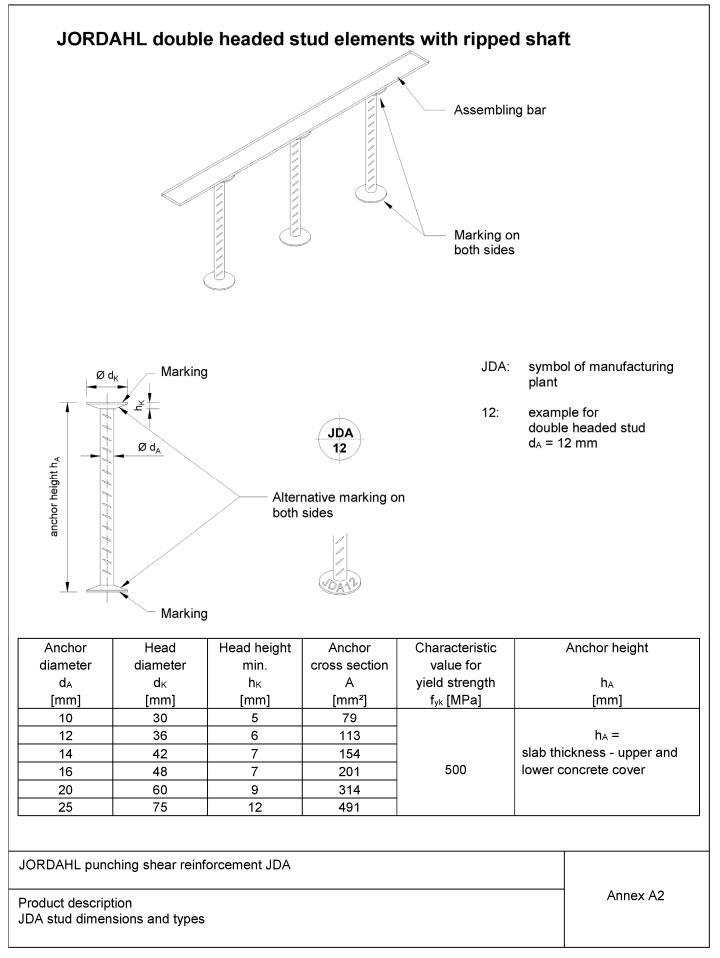
Issued in Berlin on 1 September 2020 by Deutsches Institut für Bautechnik

BD Dipl.-Ing. Andreas Kummerow Head of Department *beglaubigt:* Schüler

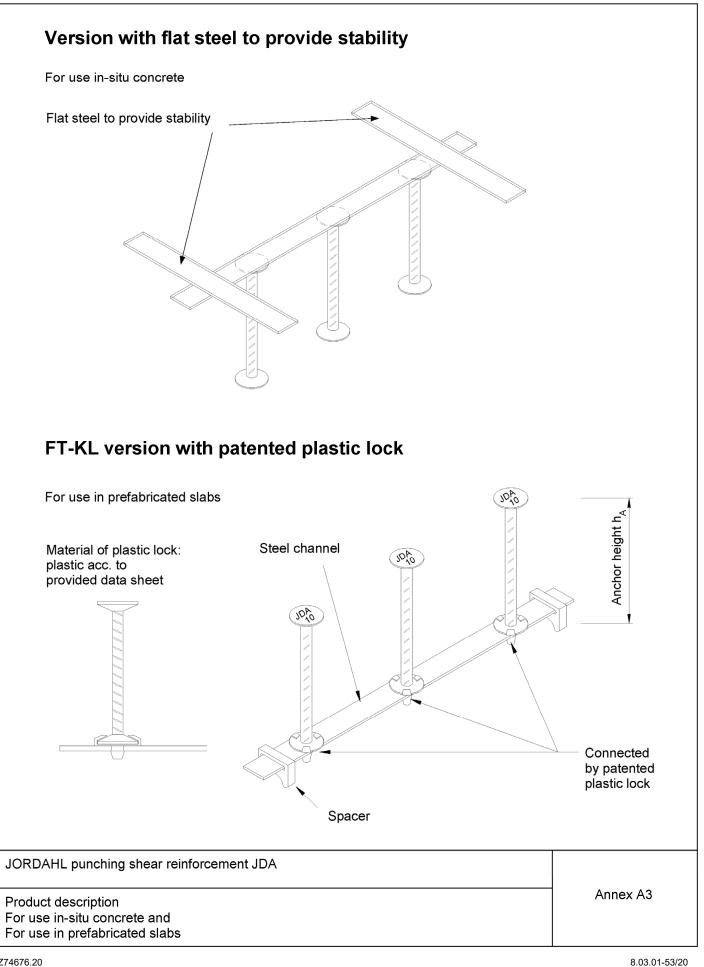




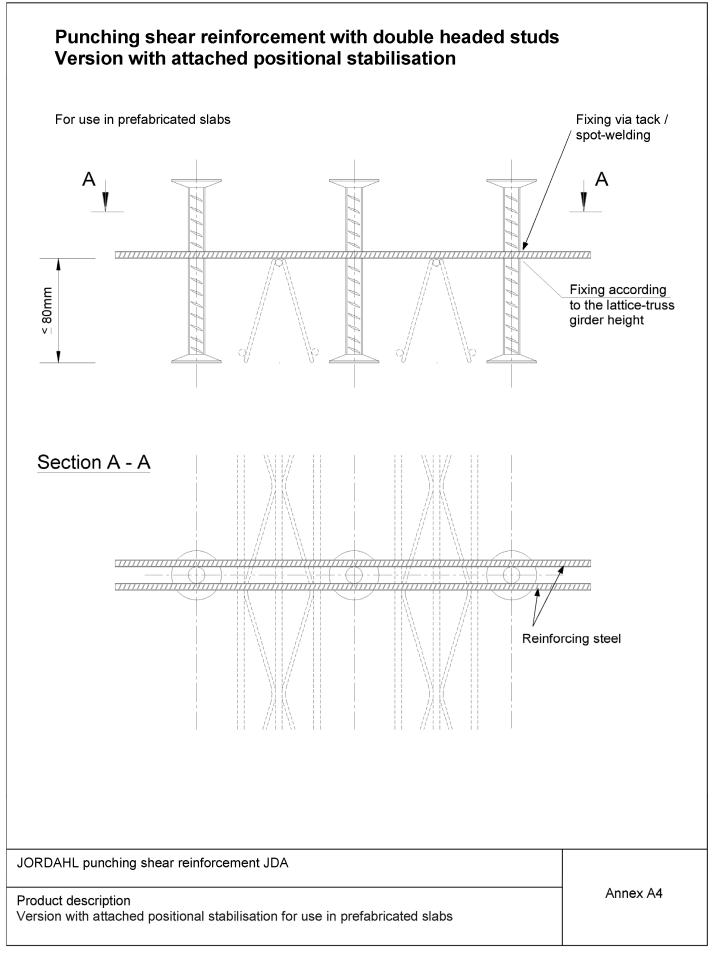




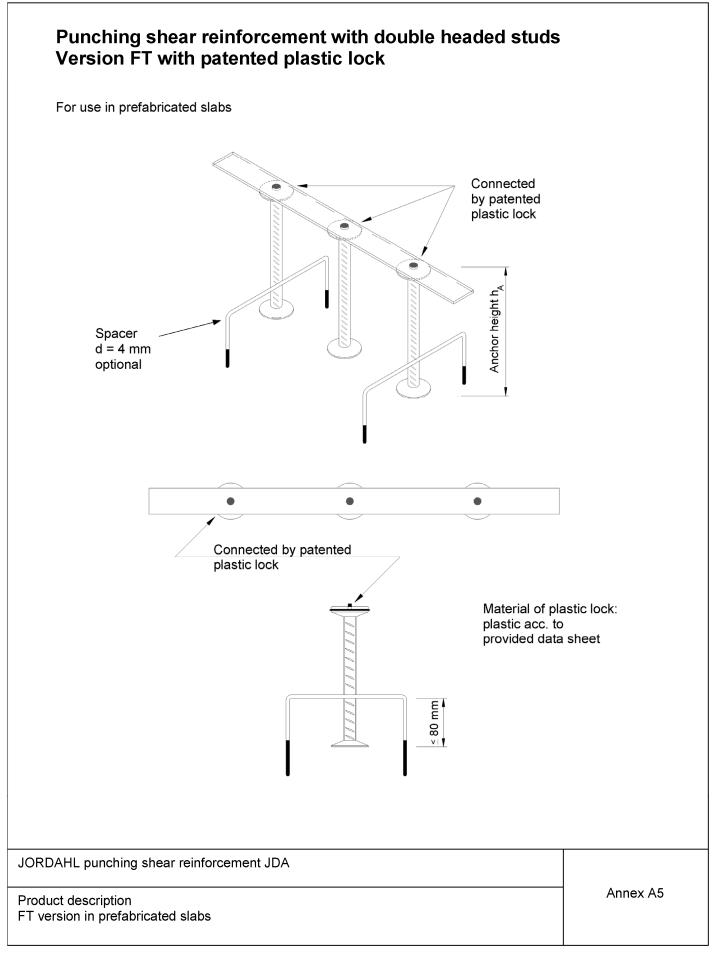














Specification of intended of use Double headed anchors are used to increase the puncture resistance of flat slabs, reinforced concrete slabs or footings and ground slabs under static, quasi-static and fatigue-relevant load. Double headed anchors are arranged next to columns or concentrated single loads. The design of the punching shear resistance of flat slabs, reinforced concrete slabs or footings and ground slabs is done in accordance with EOTA TR 060. Double headed studs can also be used for semi-prefabricated slabs also in combination with lattice girders when the respective ETAs or national guidelines are observed. Double headed studs installed as shear reinforcement are also effective as interface reinforcement between precast and in-situ concrete. The intended use covers the following specifications: flat slabs, reinforced concrete slabs or footings and ground slabs made of reinforced normal weight concrete . of strength class C20/25 to C50/60 according to EN 206-1:2000 flat slabs, reinforced concrete slabs or footings and ground slabs with a minimum height of h = 180 mm flat slabs, reinforced concrete slabs or footings and ground slabs with a maximum effective depth of d = 300 mm (only for double headed studs with smooth shafts) double headed anchors as reinforcing elements of the same diameter and type (ribbed or smooth) in punching area around supports or concentrated single load reinforcement elements with double headed studs installed in an upright (rail at the bottom of the slab) or hanging position reinforcement elements with double headed studs positioned so that the double headed bolts are perpendicular to the surface of the flat ceilings, reinforced concrete slabs or footings and ground slabs

- reinforcement elements with double headed studs directed radially towards the column of high concentrated load and distributed evenly in the critical punching area
- reinforcement elements with double headed studs positioned such that the upper heads of the studs reach at least to the outside of the uppermost layer of the flexural reinforcement
- reinforcement elements with double headed studs positioned such that the lower heads of the studs reach at least to the outside of the lowest layer of the flexural reinforcement
- reinforcement elements with double headed studs positioned such that the concrete cover complies with the provisions according to EN 1992-1-1:2004 + AC:2010, section 4.4
- reinforcement elements with double headed studs positioned so that the minimum and maximum distances between the double headed studs on an element and between the elements as arranged around a column or concentrated load area shall comply with the requirements of Annexes B3 to B8
- The provisions are kept on site with an accuracy of 0.1h (h = height of the slab)

Installation

- When installed correctly, the reinforcement elements have sufficient robustness to withstand usual actions before concreting.
- In case the studs are intended for use in prefabricated slabs there are no requirements in terms of before mentioned robustness if there are other possibilities to ensure a safe transport and positioning.

JORDAHL punching shear reinforcement JDA

Intended use Specification

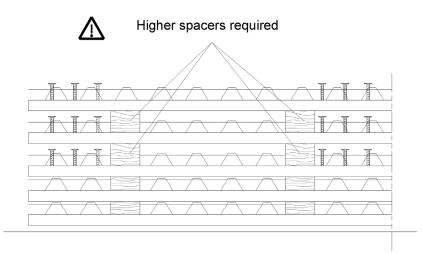
Annex B1



Packing, transport and storage:

Special considerations shall be given to the transportation of the prefabricated elements to avoid any damage to the anchorage of the headed studs in the precast slab. When storing and transporting precast elements, the height of the double headed stud elements has to be considered. Higher spacers are required when stacking the precast elements.


Positioning and transportation when used in semi-prefabricated slabs



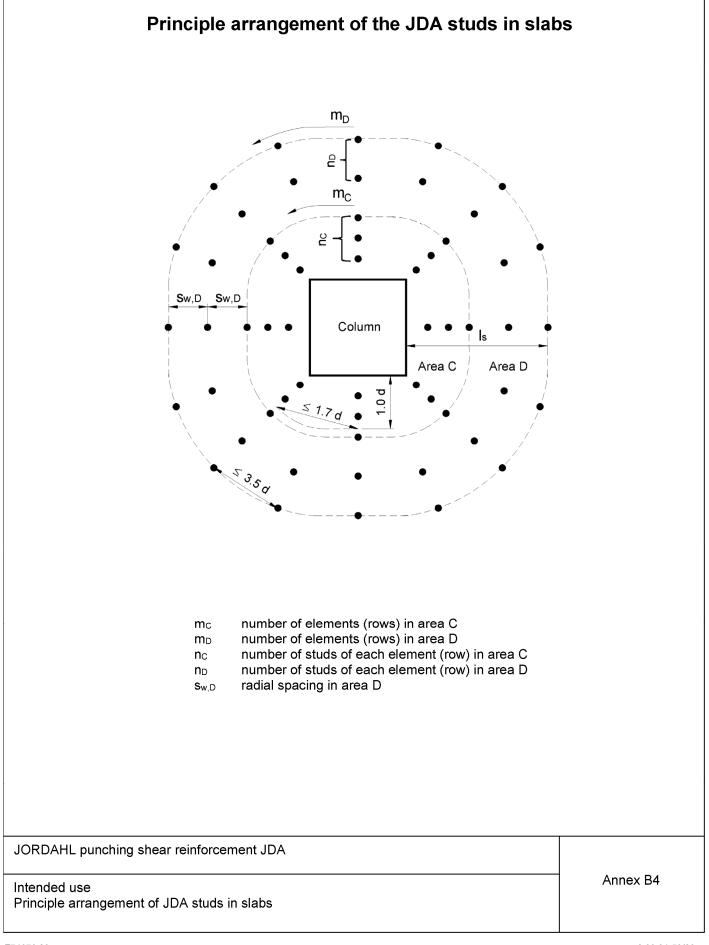
JORDAHL punching shear reinforcement JDA

Intended use Specification Annex B2

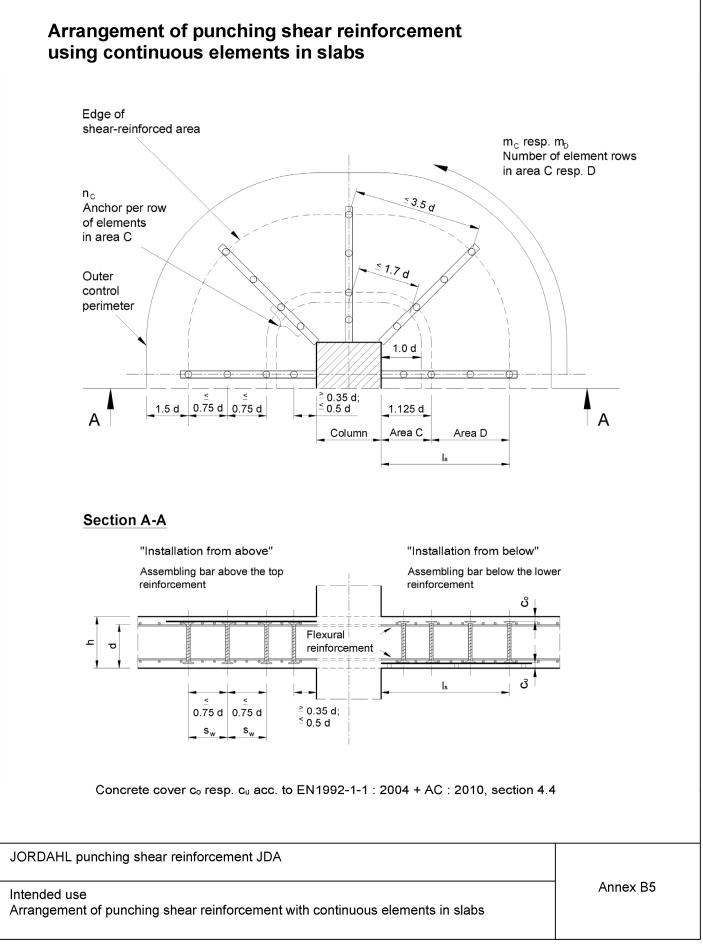






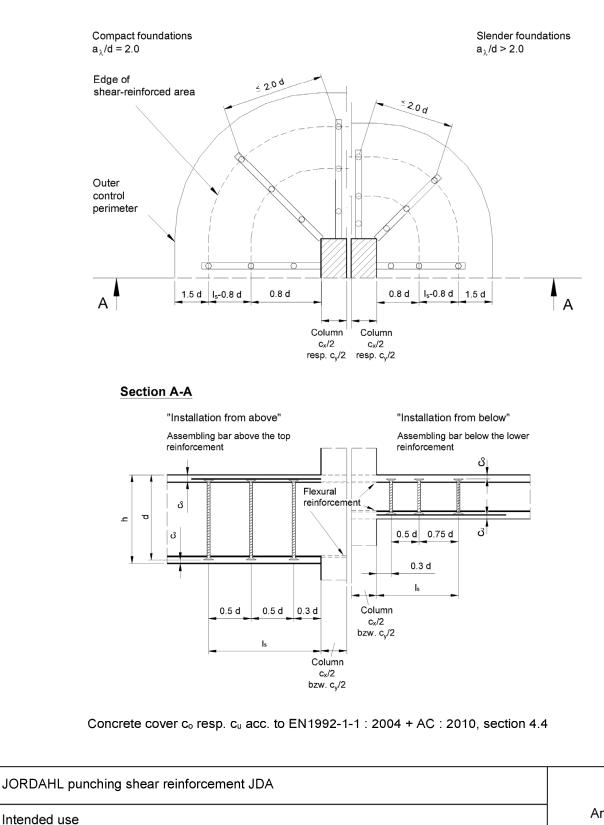






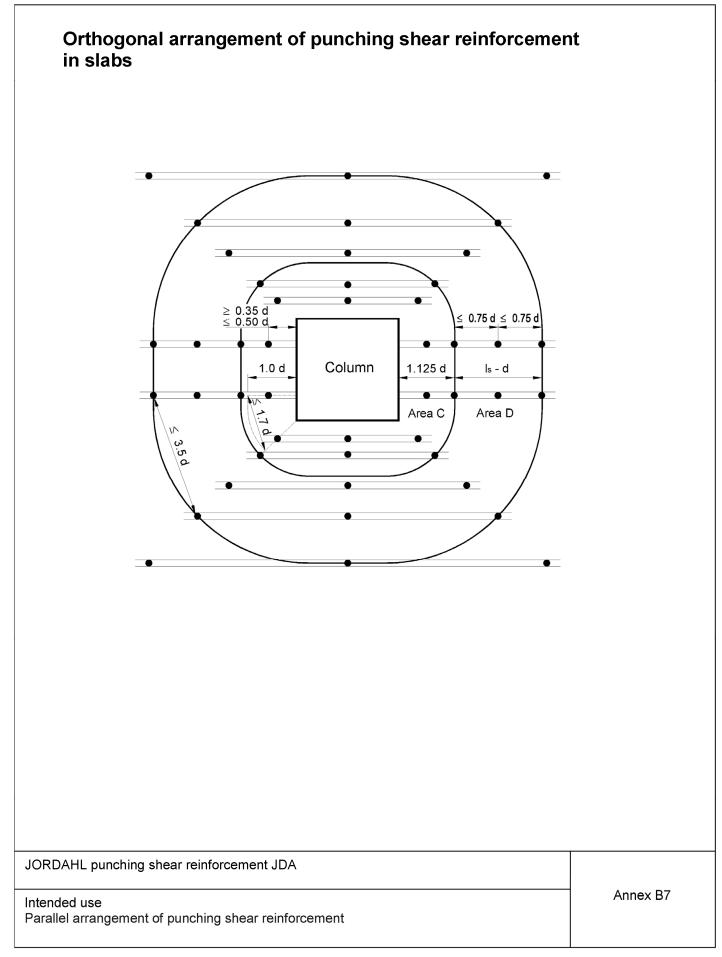


Arrangement of punching shear reinforcement using continuous elements in footings and ground slabs

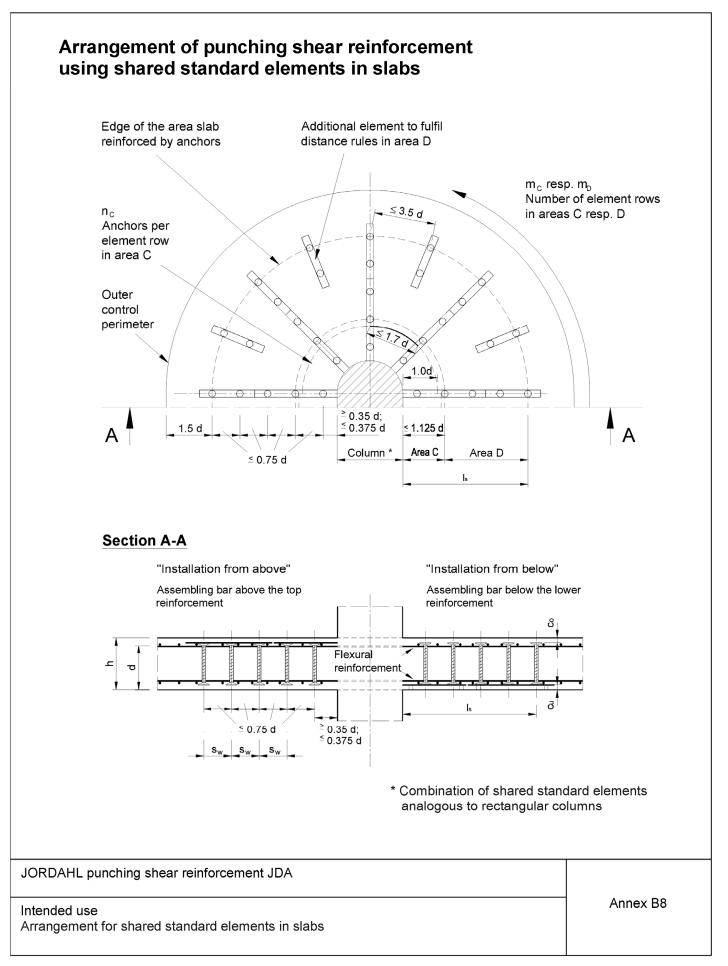


Annex B6

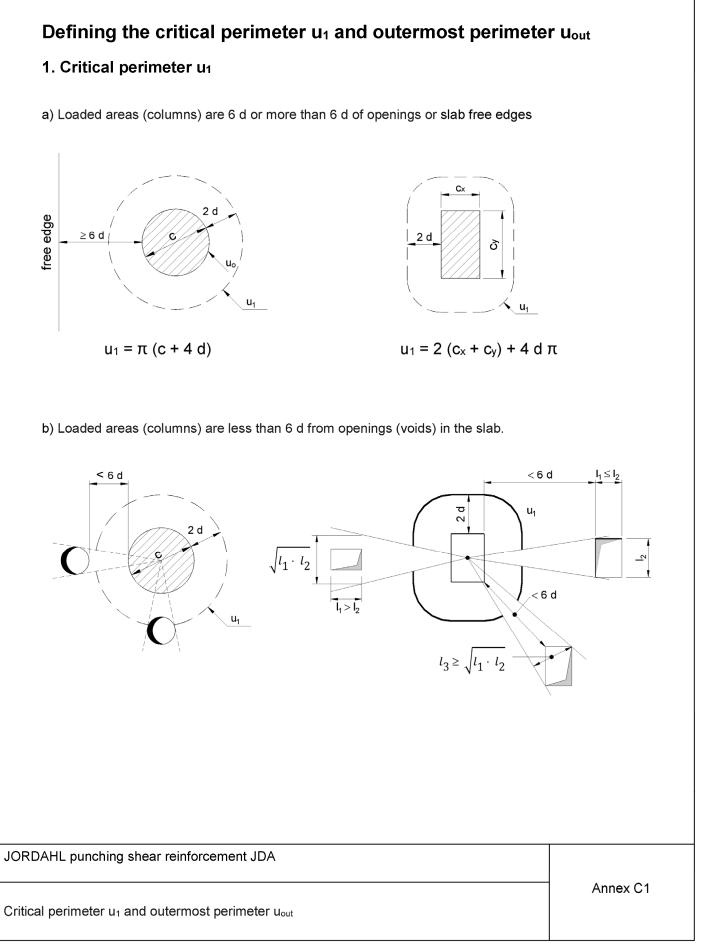






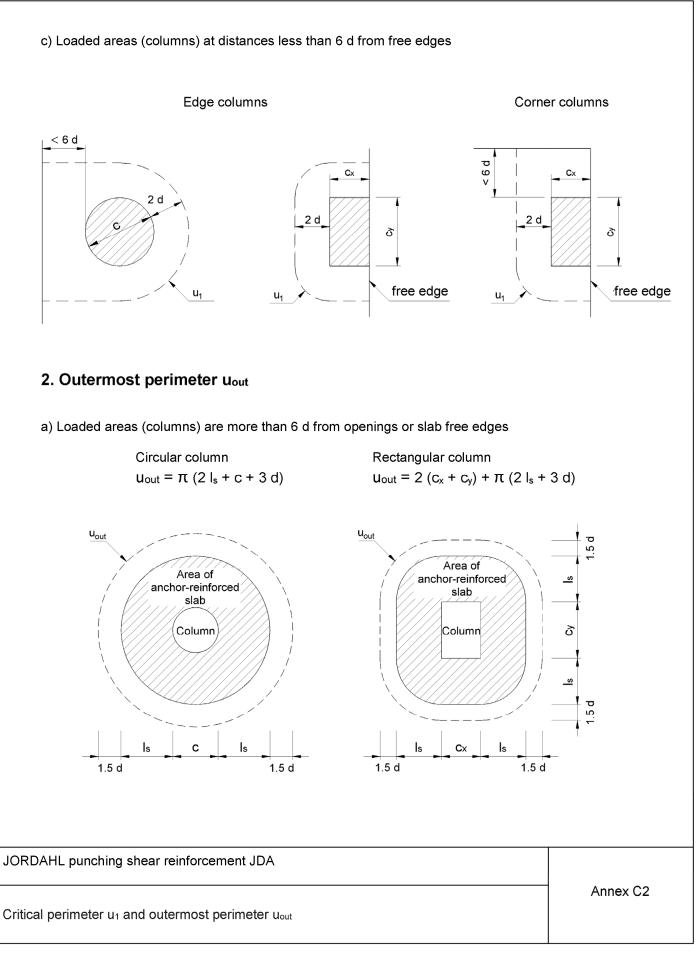






Page 19 of European Technical Assessment ETA-13/0136 of 1 September 2020





Page 20 of European Technical Assessment ETA-13/0136 of 1 September 2020



