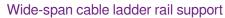
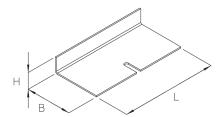
WLHS





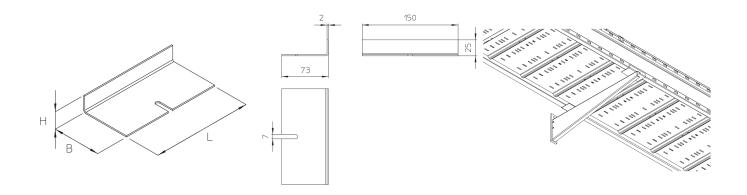
The wide-span side rail supports WLHS are used to attach WL and WLR 200 wide-span trays to brackets, profile rails or steel beams. Specific fixing accessories (WLKL, WLKLA or WLKLT) must be used depending on the application. We provide components in various materials and surface finishes to ensure that various corrosion protection requirements for different areas of application are met.

steel, batch/hot-dip galvanized

Products	t	weight
WLHS F	2,00 mm	0,448 kg
WLHS S	2,00 mm	0,442 kg

t: material thickness

DETAIL AND APPLICATION IMAGES



Page 1





PRODUCT INFORMATION

OPTIONAL ACCESSORIES

WLKL, WLKLA, WLKLT



Page 2

